

# A synthesis of Aleppo pine phenology: from the primary growth to sap velocity

**M. Cailleret**, L. Veuillen, J-M. Lopez, M. Audouard, M. Vennetier, F. Guibal, O. Marloie, M. Moreno, G. Simioni, N. Martin-St-Paul



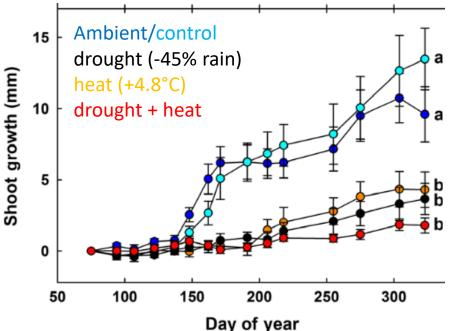
#### Context

Phenology is an important component of forest functioning in terms of carbon and water absorption and use.

But most of the studies focused on leaf phenology and secondary growth, and neglect:

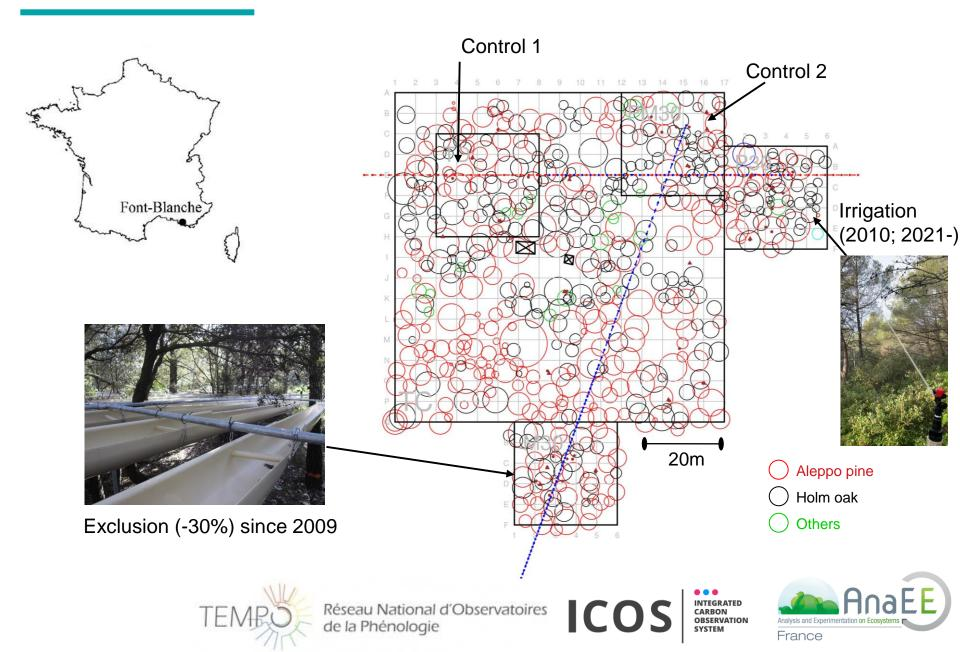
- Shoot elongation
- Reproductive organs
- Multi-variable and integrated approach

And such informations are scarce in field conditions



Pinon pine in open-top chambers (Adams et al. 2015 GCB)

# **Study Aleppo pine at the experimental site of Font-Blanche**



## **Measures of primary growth**



Monthly measurements; 2008-2021 Branches at different positions within the canopy +600 branches from 8 trees = +3000 Growth units ; 10 variables



## **Measures of secondary growth and sap-flux**

Xylogenesis : micro-cores (8 trees; weekly ; April-November; 2008-2010)

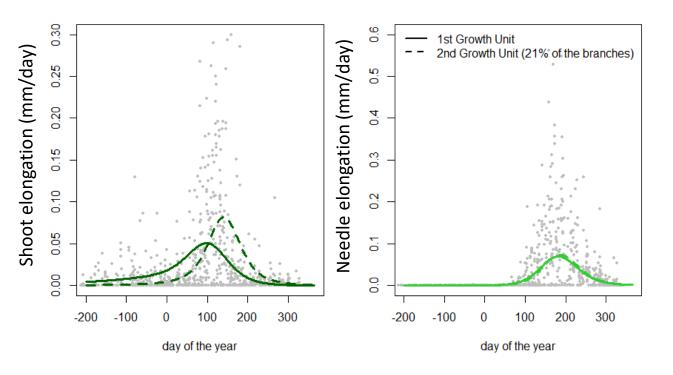
Sap velocity : Granier's method (14 trees; half-hourly resolution; 2008-2021)



Focus on the intra-annual dynamics using GAMs and segmented regressions Aggregate all years and all individuals together -> large spread in the data

## Shoot and needle elongation

Shoot elongation occurs throughout the year with 2 peaks in spring

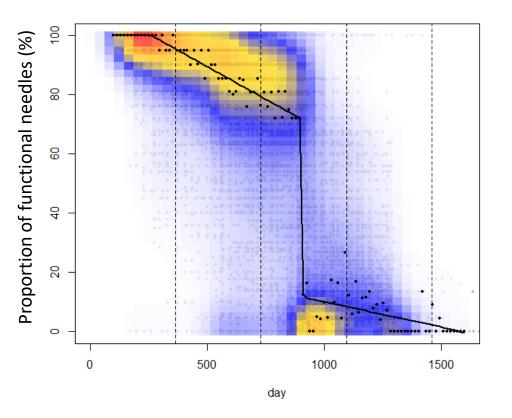




Needle elongation from May to end-July without differences between Growth Units

#### **Needle senescence**

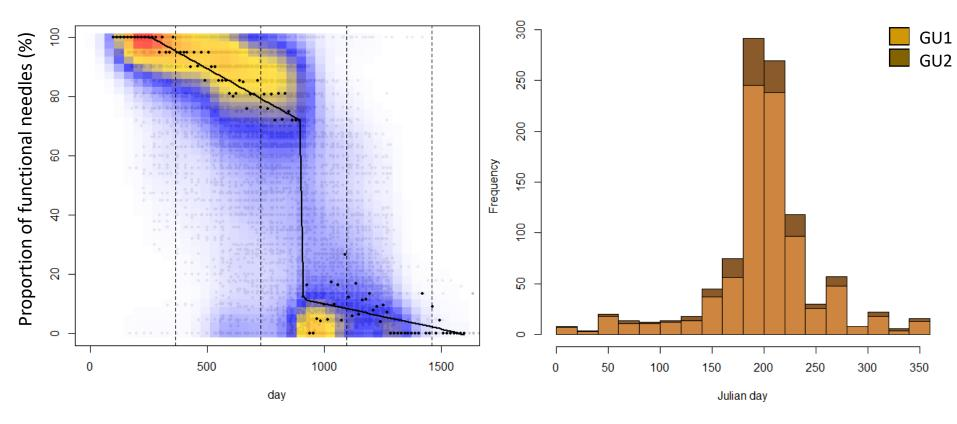
Most of the needles fall after 2 years and 3 months



- A Growth Unit at a given date
- Density of the points
- 15-days median
- Segmented regression

#### **Needle senescence**

Most of the needles fall after 2 years and 3 months



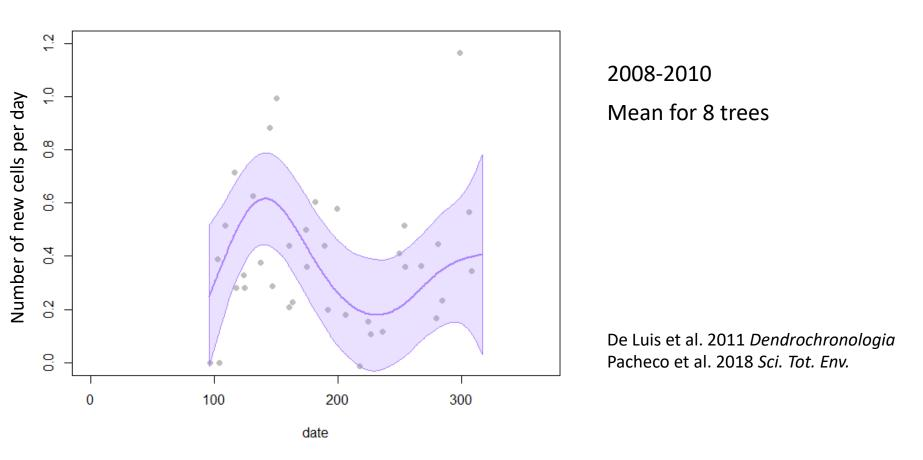
Needle fall occurs mainly in July and in beginning of August

This is a strategy against summer drought, and probably to increase fire risk

Balaguer-Romano et al. 2020 Forests

## **Xylogenesis**

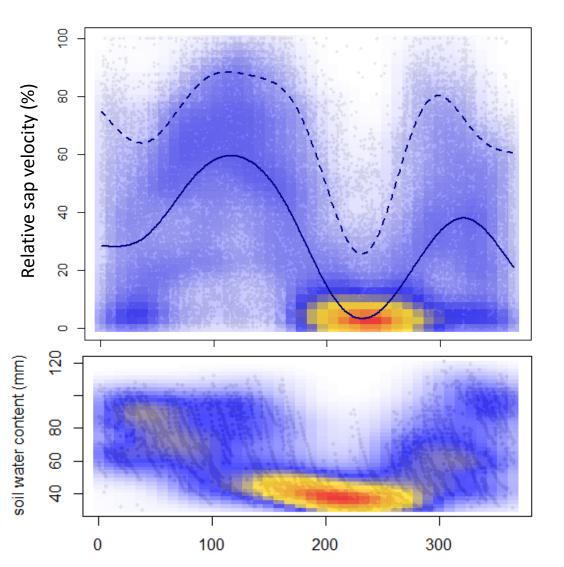
2 phases of cambial activity: in spring and in autumn, but lack of data



The remaining micro-cores and the dendrometer data are in process to confirm this bimodal pattern and assess the onset/end of cambial division

#### **Sap-fluxes**

Bimodal pattern in sap velocity due to drought-induced stomatal closure



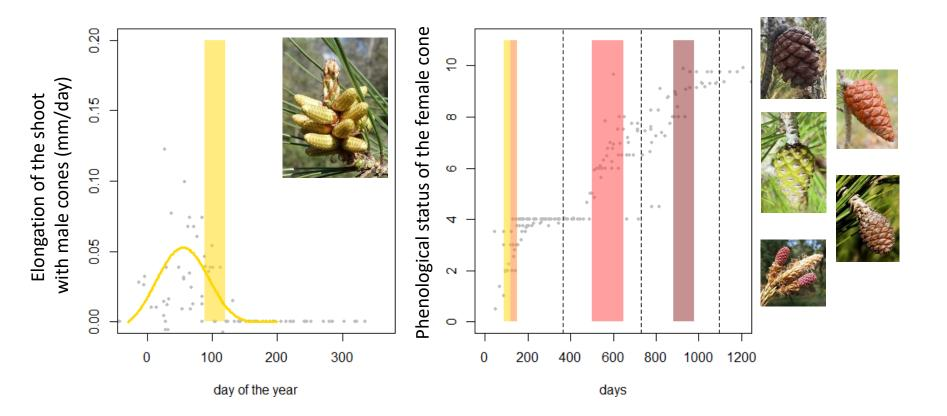
2008-2021 14 trees

- <sup>1</sup>/<sub>2</sub> hourly data for a given tree
- Density of the points
- 50% Quantile GAM
- --- 90% Quantile GAM

Moreno et al. 2021 Agr. For. Meteo.

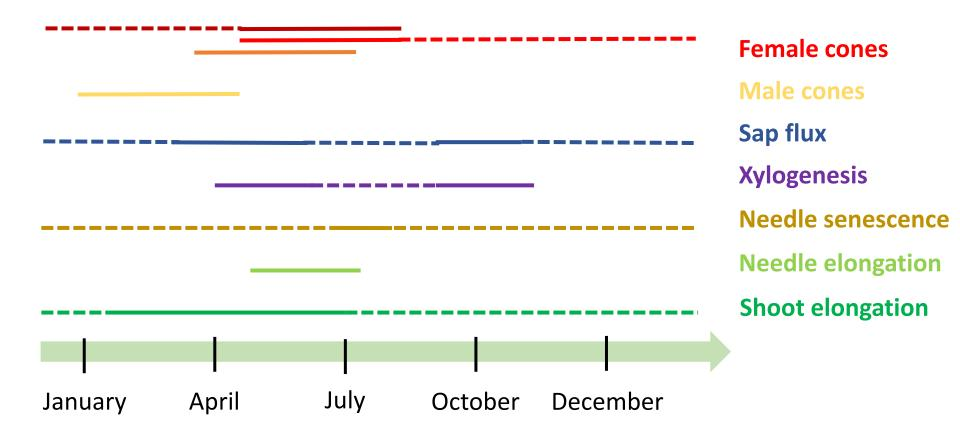
## **Reproductive phenology**

Development of the male cones in winter during shoot elongation



Development of the female cones in 3 years, with elongation and maturation phases in spring and summer

## **Synthesis of Aleppo pine phenology**



Primary meristems are always working, but mainly in spring Different cycles : 2 in spring for shoots, spring-autumn for cambial activity

#### **Perspectives**

These results are mainly descriptive ; need a quantative analysis to disentangle the various effects of climate on Aleppo pine phenology

Consider variability among years and between individuals

Phenocam to improve temporal resolution – drone to increase spatial extent



Insights on the effects of the rainfall experiments : talk by L. Veuillen on Friday

Moreno et al. 2021 Agr. For. Meteo.

## **Thanks for your attention**





#### maxime.cailleret@inrae.fr

#### UMR RECOVER, Aix-en-Provence, France



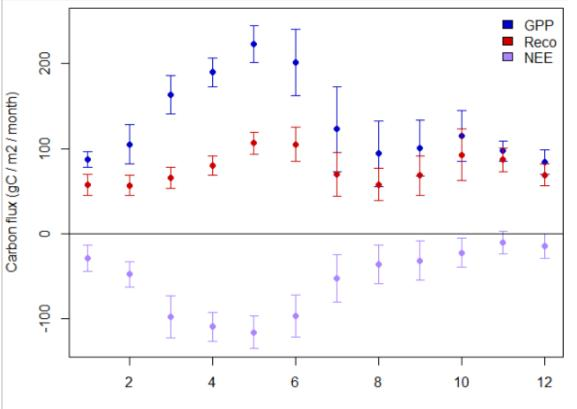
Réseau National d'Observatoires de la Phénologie



INTEGRATED CARBON OBSERVATION SYSTEM



## **Eddy-fluxes**





month